



## **Contents**

Why are acoustics important?	5
Where are acoustic ratings required?	
New builds	7
Refurbishments	9
How is acoustic performance tested?	11
What our products achieve	17
Acoustic predictions	29

## The health impacts of residential acoustics

Flooring acoustics are an extremely important consideration in multi-residential building design and construction. In developed countries, people spend 80-90% of their time indoors. Because of this, comfort and health related effects are directly linked to the characteristics of the building. Recognising the importance of acoustics during building design and construction can help to minimise the impact of noise on residents health and wellbeing.

Surveys have shown that noise is an important environmental concern for most Australians. A systematic review by the World Health Organisation found that sleep restrictions and chronically disturbed sleep is associated with numerous negative health outcomes, and therefore noise-induced sleep disturbance is considered one of the most important effects of environmental noise exposure.

Through considered architectural acoustics and proper selection of flooring during the planning stage, we can help to create a positive experience for residents and enhance a building's function and improve the quality of your living environments.



Excessive noise can interfere with sleep, cause fatigue, irritability, headaches and stress.



Acoustic Wood, New England Blackbutt


## **New builds**

There are specific requirements for acoustics specified in the National Construction Code (NCC). The NCC ensures that the materials used in these projects conform to strict standards which ensure safety, health, well being and comfort of the end occupants.

These requirements apply to Class 2, 3 and 9c buildings:

- Class 2 Building Medium to high rise residential apartments
- Class 3 Building Residential buildings other than Class 1 or Class 2. Boarding house, guest house, backpackers accommodation and hostel (above 300m²), student accommodation
- Class 9c Building Aged care

These NCC requirements **do not apply to Office, Education, Hospitality** and other commercial buildings.





## Refurbishments

General refurbishments that are not governed by the National Construction Code (NCC), are often overseen by body corporate organisations. Each body corporate sets its own requirements for acoustic performance, and many follow the Association of Australian Acoustical Consultants Guidelines (AAAC).

The AAAC are a not for profit industry organisation that provides guidelines to acoustic engineers. They have developed a guideline star rating system to rank the performance of flooring products for impact isolation between floors.

They rate acoustic performance out of 6 stars.

	2 Star ★★	3 Star ★★★	4 Star ★★★★	5 Star ★★★★	6 Star ★★★★★
L <sub>nT,w</sub> ≤	65 dB	55 dB	50 dB	45 dB	40 dB
NCC Pass/Fail	Fail	Pass	Pass	Pass	Pass
Normal Speech	Audible	Just Audible	Not Audible	Not Audible	Not Audible

L<sub>nT,w</sub> is the commonly used index for in situ measurements.

"T" indicates that the testing is done in situ and not in a lab.

Source: AAAC Guideline for Apartment and Townhouse Acoustic Rating.


## How is sound measured?

#### Loudness

is most often measured in decibels (dB), it refers to the amount of sound energy present.

#### Frequency

refers to the number of cycles per second of a sound wave – lower frequencies have larger (or longer) waves, higher frequencies have shorter waves.



## Impact sound insulation



Impact sound insulation is a measurement of impact sound energy that is transferred to the room below.

It is important when determining how every day activities such as footsteps and dragging chairs will impact on the inhabitants below.

Impact sound insulation is tested in a lab by using a tapping machine on the top floor and a receiver in the floor below.

The noise in the receiving room is then measured and calculated in dB using ISO 717.2 as L<sub>n.w.</sub>

The lower the result the better the acoustic performance, because less decibels are being transferred to the floor below.

# NCC requirements for impact sound insulation



#### **Product Compliance**

This test is the product manufacturers responsibility, lab tests should be provided in order to be considered on a project.

#### Impact Sound Insulation Testing (F5.3 NCC)

L<sub>n,w</sub> no more than 62 dB ISO10140.3 Lab Test Method ISO717.2 Measurement of Results

#### **Building Compliance**

This test is the builders responsibility on completion of the project, it is an on site test, which needs to be provided in order to earn a certificate of occupancy.

#### **Impact Sound Insulation Testing (FV5.1 NCC)**

 $L_{nT,w}$  no more than 62 dB ( $L_{nT,w}$  is the commonly used index for in situ measurements) ISO140.7 On Site Test Method ISO 717.2 Measurement of Results

Signature Floors has engaged the support of Marshall Day Acoustics to analyse prediction reports in alliance with the Association of Australian Acoustical Consultants (AAAC).



## Airborne sound insulation



Airborne sound insulation measures the airborne sound reduction of flooring to the room below.

Examples of airborne noise are sounds generated within a space such as conversations, televisions and music.

The outcome of this measurement is mostly impacted by the structural wall and floor construction and therefore must be tested on site taking into account all building materials.

Whilst the floorcovering can effect the result, its impact is minimal so floor products are not typically tested alone.

Airborne sound insulation is tested in a lab by playing a loud noise in top room with a receiver measuring the sound transmission reduction in the room below.

The test method used for measurement is calculated in decibels using ISO 717.1 as  $R_{\rm w} + C_{\rm tr.}$ 

The higher the result the better the acoustic performance, as it indicates a higher reduction in sound transfer.

## Sound absorption



Sound absorption is a measurement of how much sound energy is absorbed by the flooring product. These properties are important when considering individual room acoustics because they can limit the stress caused by noise in an environment such as conversations, phones ringing and televisions. The sound absorption properties of flooring are tested in a lab by directing sound at the flooring and measuring how much sound is reflected back.

There are three measurements that indicate the level of sound absorption:

α <sub>w</sub> (Alpha w):	SAA:	NRC:
Measurement AS ISO 354-2006	ASTM C423	ATSM C423


All three tests measure sound absorption however each test measures slightly different frequencies. The results are expressed by a figure ranging from 0 to 1. A result of 0 means 0% sound is absorbed and a result of 1 means 100% sound absorption.

In general, vinyl tiles and planks offer less sound absorption than carpet as they are inherently more reflective. In comparison our Comfi Bak carpet tiles can offer approximately 30% sound absorption when compared to vinyl planks and tiles at approximately 2-5% absorption. Hence we do not typically test vinyl plank and tiles for their absorption properties as other factors in the space will have a great effect on sound absorption.

However, vinyl planks and tiles do offer better sound absorbing qualities than polished concrete (0-5%) and can contribute to improving the acoustic qualities of a space when combined with other acoustic materials.

## Acoustic 6mm Hybrid Tile & Plank

built-in underlay






2mm Damtec underlay





no underlay






2mm Damtec underlay





no underlay



2mm Damtec underlay



# Acoustic 6mm Hybrid Tile & Plank built-in underlay

33 3333333333333333	 Th
	No
	1 x 10 (100mm steel grid
	1 x 13 (100mm steel grid
2	1 x 13 (200mm steel grid
	2 x 13 (200mm steel grid

	Ceiling	Cavity	120mm Concrete	150mm Concrete	180mm Concrete	200mm Concrete
	Thickness/Layers	Insulation Present	L <sub>n,w</sub> Star Rating	L <sub>n,w</sub> Star Rating	L <sub>n,w</sub> Star Rating	L <sub>n,w</sub> Star Rating
	No Plaster Board	N/A	60 dB ★★	58 dB ★★	56 dB ★★	55 dB ★★★
	1 x 10mm Plaster Board	No	59 dB <b>★★</b>	56 dB <b>★★</b>	54 dB <b>★★</b> ★	53 dB ★★★
	(100mm cavity suspended light steel grid with 450mm spacing)	Yes	48 dB <b>★★★</b>	47 dB <b>★★★</b>	45 dB <b>***</b> *	44 dB <b>★★★★</b>
	1 x 13mm Plaster Board (100mm cavity suspended light steel grid with 450mm spacing)	No	58 dB <b>★★</b>	55 dB <b>★★</b> ★	53 dB <b>★★</b> ★	52 dB ★★★
		Yes	47 dB <b>★★★</b>	45 dB <b>***</b> *	43 dB <b>***</b> *	43 dB <b>★★★★</b>
	1 x 13mm Plaster Board	No	56 dB <b>★★</b>	53 dB <b>★★</b> ★	50 dB <b>***</b>	49 dB <b>★★★★</b>
	(200mm cavity suspended light steel grid with 450mm spacing)	Yes	43 dB <b>***</b> *	41 dB <b>***</b> *	39 dB <b>****</b>	38 dB <b>★★★★★</b>
	2 x 13mm Plaster Board	No	52 dB ★★★	49 dB <b>***</b> *	47 dB <b>★★★</b>	46 dB ★★★
	(200mm cavity suspended light steel grid with 450mm spacing)	Yes	40 dB <b>★★★★★</b>	38 dB <b>***</b> **	36 dB <b>***</b> **	35 dB <b>★★★★★</b>

Fails standard

Meets standard



# 5mm Vinyl Tile & Plank 2mm Damtec underlay

	Ceiling	Cavity	120mm Concrete	150mm Concrete	180mm Concrete	200mm Concrete
	Thickness/Layers	Insulation Present	L <sub>n,w</sub> Star Rating	L <sub>n,w</sub> Star Rating	L <sub>n,w</sub> Star Rating	L <sub>n,w</sub> Star Rating
	No Plaster Board	N/A	61 dB ★★	59 dB <b>★★</b>	57 dB <b>★★</b>	56 dB <b>★★</b>
	1 x 10mm Plaster Board	No	59 dB <b>★★</b>	56 dB ★★	53 dB <b>★★</b> ★	53 dB <b>★★</b> ★
	(100mm cavity suspended light steel grid with 450mm spacing)	Yes	48 dB <b>***</b>	46 dB <b>***</b>	44 dB <b>★★★★</b>	44 dB <b>★★★★</b>
	1 x 13mm Plaster Board (100mm cavity suspended light steel grid with 450mm spacing)	No	58 dB <b>★★</b>	55 dB <b>★★</b> ★	53 dB <b>★★</b> ★	52 dB ★★★
		Yes	46 dB <b>***</b>	45 dB <b>***</b> *	43 dB <b>★★★★</b>	42 dB <b>★★★★</b>
	1 x 13mm Plaster Board (200mm cavity suspended light steel grid with 450mm spacing)  2 x 13mm Plaster Board	No	55 dB <b>★★★</b>	52 dB <b>★★★</b>	50 dB <b>★★★</b>	49 dB <b>★★★</b>
		Yes	42 dB <b>★★★★</b>	40 dB <b>***</b> *	38 dB <b>***</b> *	37 dB <b>★★★★★</b>
		No	52 dB <b>★★★</b>	49 dB <b>★★★</b>	46 dB <b>★★★</b>	45 dB <b>★★★★</b>
	(200mm cavity suspended light steel grid with 450mm spacing)	Yes	40 dB <b>***</b> *	38 dB *****	36 dB <b>***</b> **	35 dB <b>★★★★★</b>

Fails standard

Meets standard



no underlay

	Ceiling	Cavity	120mm Concrete	150mm Concrete	180mm Concrete	200mm Concrete
	Thickness/Layers	Insulation Present	L <sub>n,w</sub> Star Rating	L <sub>n,w</sub> Star Rating	L <sub>n,w</sub> Star Rating	L <sub>n,w</sub> Star Rating
	No Plaster Board	N/A	79 dB <b>★★</b>	75 dB <b>★★</b>	73 dB <b>★★</b>	71 dB <b>★★</b>
	1 x 10mm Plaster Board	No	63 dB <b>★★</b>	60 dB <b>★★</b>	58 dB ★★	58 dB ★★
	(100mm cavity suspended light steel grid with 450mm spacing)	Yes	57 dB <b>★★</b>	53 dB <b>★★</b> ★	52 dB <b>★★</b> ★	51 dB <b>★★★</b>
	1 x 13mm Plaster Board (100mm cavity suspended light steel grid with 450mm spacing)	No	64 dB <b>★★</b>	61 dB ★★	59 dB <b>★★</b>	59 dB ★★
		Yes	58 dB <b>★★</b>	54 dB <b>★★</b> ★	53 dB <b>★★★</b>	52 dB <b>★★★</b>
	1 x 13mm Plaster Board	No	62 dB <b>★★</b>	58 dB <b>★★</b>	56 dB ★★	55 dB <b>★★★</b>
	(200mm cavity suspended light steel grid with 450mm spacing)	Yes	58 dB ★★	54 dB ★★★	52 dB ★★★	51 dB <b>★★★</b>
	2 x 13mm Plaster Board (200mm cavity suspended light steel grid with 450mm spacing)	No	59 dB ★★	56 dB ★★	54 dB ★★★	53 dB <b>★★★</b>
		Yes	57 dB ★★	54 dB ★★★	51 dB ★★★	50 dB <b>*</b> ***

Fails standard

Meets standard



## **4.5mm Vinyl Tile & Plank** 2mm Damtec underlay



Ceiling	Cavity	120mm Concrete	150mm Concrete	180mm Concrete	200mm Concrete
Thickness/Layers	Insulation Present	L <sub>n,w</sub> Star Rating	L <sub>n,w</sub> Star Rating	L <sub>n,w</sub> Star Rating	L <sub>n,w</sub> Star Rating
No Plaster Board	N/A	61 dB ★★	60 dB ★★	57 dB <b>★★</b>	56 dB ★★
1 x 10mm Plaster Board	No	59 dB <b>★★</b>	57 dB <b>★★</b>	54 dB <b>★★★</b>	53 dB ★★★
(100mm cavity suspended light steel grid with 450mm spacing)	Yes	48 dB <b>**</b> *	47 dB <b>★★★</b>	44 dB <b>★★★★</b>	44 dB <b>★★★★</b>
1 x 13mm Plaster Board	No	58 dB <b>★★</b>	56 dB <b>★★</b>	53 dB <b>★★★</b>	52 dB ★★★
(100mm cavity suspended light steel grid with 450mm spacing)	Yes	47 dB <b>★★★</b>	45 dB <b>***</b> *	43 dB <b>***</b> *	42 dB <b>★★★★</b>
1 x 13mm Plaster Board	No	55 dB ★★★	53 dB <b>★★</b> ★	50 dB <b>***</b>	49 dB ★★★
(200mm cavity suspended light steel grid with 450mm spacing)	Yes	43 dB <b>★★★★</b>	42 dB <b>***</b> *	38 dB <b>****</b>	37 dB <b>★★★★★</b>
2 x 13mm Plaster Board	No	52 dB ★★★	49 dB <b>***</b>	46 dB <b>***</b>	45 dB <b>★★★★</b>
(200mm cavity suspended light steel grid with 450mm spacing)	Yes	41 dB <b>★★★★</b>	39 dB *****	36 dB <b>★★★★★</b>	35 dB <b>★★★★★</b>

Fails standard

Meets standard



no underlay

11 11	Ceiling	Cavity	120mm Concrete	150mm Concrete	180mm Concrete	200mm Concrete
	Thickness/Layers	Insulation Present	L <sub>n,w</sub> Star Rating	L <sub>n,w</sub> Star Rating	L <sub>n,w</sub> Star Rating	L <sub>n,w</sub> Star Rating
	No Plaster Board	N/A	77 dB <b>★★</b>	73 dB ★★	71 dB ★★	69 dB ★★
	1 x 10mm Plaster Board	No	62 dB ★★	60 dB ★★	57 dB <b>★★</b>	56 dB ★★
	(100mm cavity suspended light steel grid with 450mm spacing)	Yes	55 dB <b>★★★</b>	52 dB <b>★★★</b>	50 dB <b>★★★</b>	49 dB <b>★★★</b>
	1 x 13mm Plaster Board (100mm cavity suspended light steel grid with 450mm spacing)	No	63 dB <b>★★</b>	60 dB ★★	57 dB <b>★★</b>	57 dB ★★
		Yes	56 dB <b>★★</b>	53 dB <b>★★★</b>	51 dB <b>★★★</b>	50 dB <b>★★★</b>
	1 x 13mm Plaster Board (200mm cavity suspended light steel grid with 450mm spacing)	No	60 dB ★★	57 dB <b>★★</b>	54 dB <b>★★★</b>	54 dB <b>★★★</b>
		Yes	55 dB <b>★★</b> ★	52 dB <b>★★★</b>	50 dB <b>★★★</b>	49 dB <b>★★★</b>
	2 x 13mm Plaster Board	No	58 dB ★★	55 dB <b>★★★</b>	52 dB <b>★★</b> ★	51 dB ★★★
	(200mm cavity suspended light steel grid with 450mm spacing)	Yes	55 dB <b>★★</b> ★	52 dB ★★★	49 dB <b>★★★</b>	48 dB <b>★★★</b>

Fails standard

Meets standard



# **2.5mm Vinyl Tile & Plank** 2mm Damtec underlay

	Ceiling	Cavity	120mm Concrete	150mm Concrete	180mm Concrete	200mm Concrete
	Thickness/Layers	Insulation Present	L <sub>n,w</sub> Star Rating	L <sub>n,w</sub> Star Rating	L <sub>n,w</sub> Star Rating	L <sub>n,w</sub> Star Rating
_	No Plaster Board	N/A	61 dB ★★	59 dB ★★	57 dB <b>★★</b>	56 dB <b>★★</b>
_	1 x 10mm Plaster Board	No	59 dB <b>★★</b>	56 dB <b>★★</b>	53 dB <b>★★★</b>	53dB <b>★★</b> ★
	(100mm cavity suspended light steel grid with 450mm spacing)	Yes	48 dB <b>★★★</b>	46 dB <b>★★★</b>	44 dB <b>★★★★</b>	44 dB <b>★★★★</b>
	1 x 13mm Plaster Board (100mm cavity suspended light steel grid with 450mm spacing)	No	58 dB <b>★★</b>	55 dB <b>★★★</b>	53 dB <b>★★★</b>	52 dB <b>★★★</b>
		Yes	46 dB <b>★★★</b>	45 dB <b>★★★★</b>	43 dB <b>***</b> *	42 dB <b>★★★★</b>
	1 x 13mm Plaster Board (200mm cavity suspended light steel grid with 450mm spacing)	No	55 dB <b>★★</b> ★	52 dB <b>★★★</b>	50 dB <b>★★★</b>	49 dB <b>★★★</b>
		Yes	42 dB <b>★★★★</b>	40 dB <b>**</b> ***	38 dB <b>***</b> **	37 dB <b>***</b> *
	2 x 13mm Plaster Board	No	52 dB ★★★	49 dB <b>★★★</b>	46 dB <b>★★★</b>	45 dB <b>★★★★</b>
	(200mm cavity suspended light steel grid with 450mm spacing)	Yes	40 dB <b>★★★★★</b>	38 dB *****	36 dB <b>***</b> **	35 dB <b>***</b> **

Fails standard

Meets standard



innovation & inspiration

floorconcepts

Signature Floorcoverings Pty Ltd

13 Wurundjeri Drive Epping 3076 Victoria Australia tel 03 9401 0888

signaturefloors.com.au